


ORIGINS OF CBP

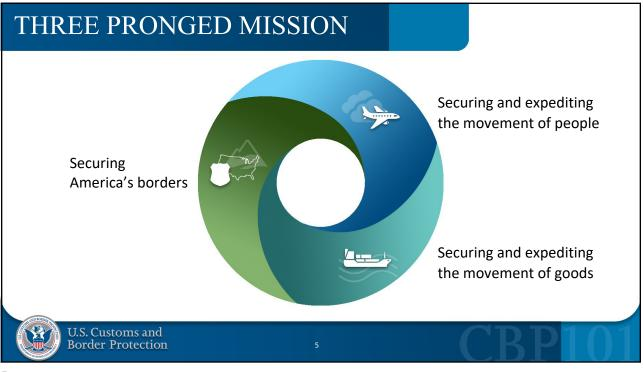
- Early beginnings: 1789, 1924, 1933, 1968 and 1972
- September 11, 2001
- Homeland Security Act of 2002
- Bureau of Customs and Border Protection est. March 1, 2003



U.S. Customs and Border Protection












7

ON A TYPICAL DAY, CBP: Based on fiscal year 2022 data

Processed:

- 868,867 passengers and pedestrians
 - 263,000 incoming international air passengers and crew
 - 58,549 passengers and crew on arriving ship/boat
 - 547,318 incoming land travelers
- 226,589 incoming privately owned vehicles
- 91,605 truck, rail, and sea containers
- \$9.2 billion worth of imported goods
- 107,000 entries of merchandise at our air, land, and sea ports of entry


U.S. Customs and Border Protection



ON A TYPICAL DAY, CBP: Continued

Conducted:

- \$306 million in duties, taxes and other fees, including more than \$287 million in duties
- 3,179 apprehensions between U.S. ports of entry
- 41 arrests of wanted criminals at U.S. ports of entry
- 1,377 refusals of inadmissible persons at U.S. ports of entry



U.S. Customs and Border Protection

ON A TYPICAL DAY, CBP: Continued

Discovered:

 240 pests at U.S. ports of entry and 2,677 materials for quarantine: plant, meat, animal byproduct, and soil

Seized:

- 2,895 pounds of drugs
- \$217,700 (Approximate) illicit currency seized
- \$8 million worth of products with Intellectual Property Rights violations



U.S. Customs and Border Protection

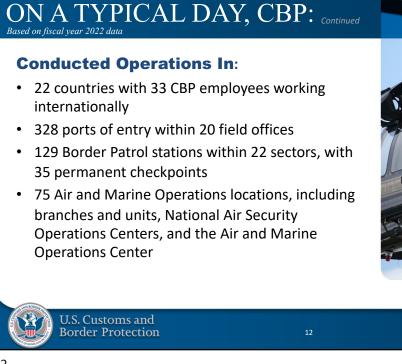
ON A TYPICAL DAY, CBP: Continued

Employed 63,843 Men and Women Including:

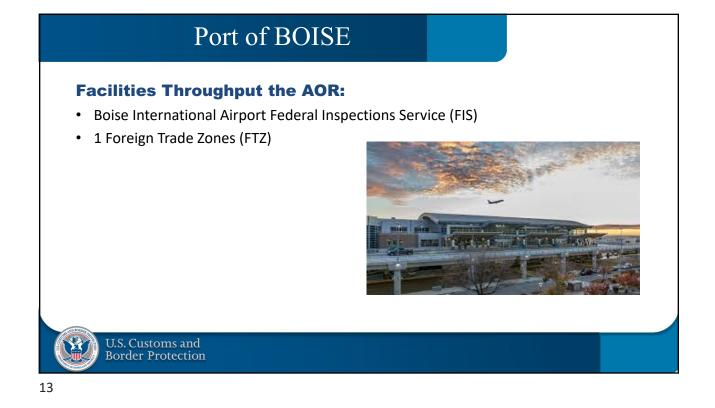
- 25,836 CBP officers
- 2,668 CBP Agriculture specialists
- 19,357 Border Patrol agents
- 569 Air Interdiction agents (pilots)
- 364 Marine Interdiction agents
- 363 Aviation Enforcement agents
- 1,104 trade personnel
- 700 canine teams and 101 horse patrols

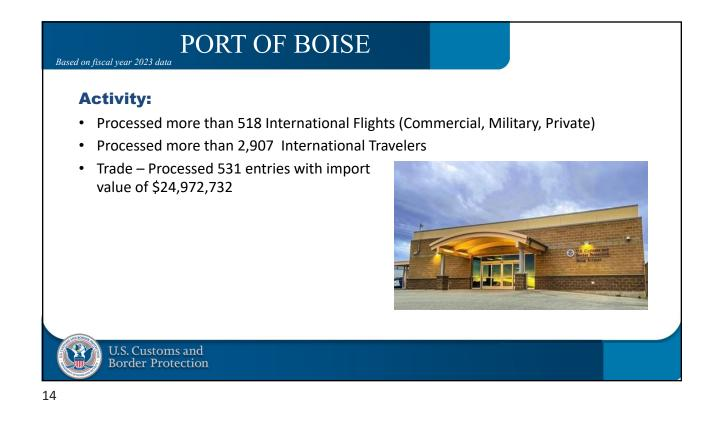


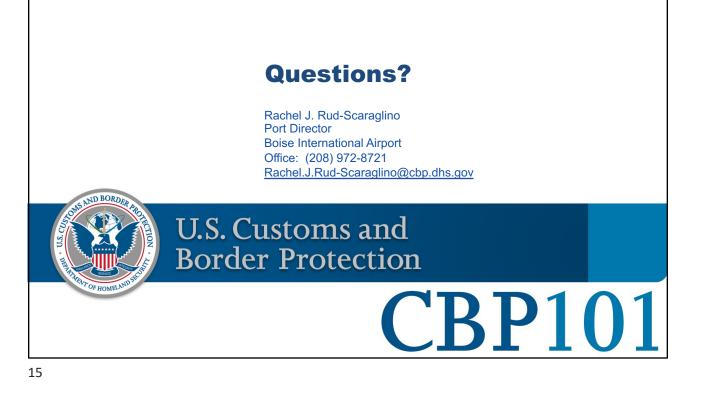
11



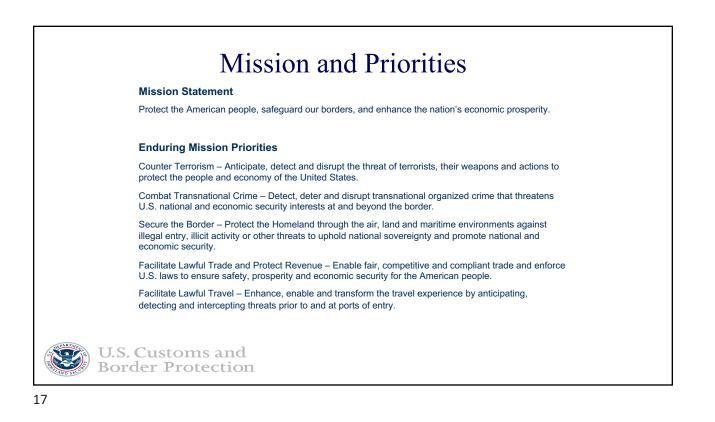




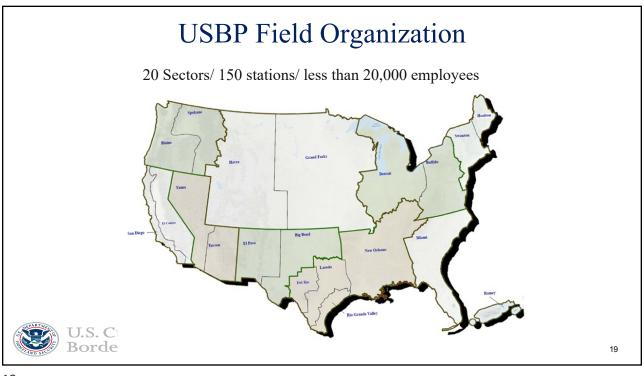


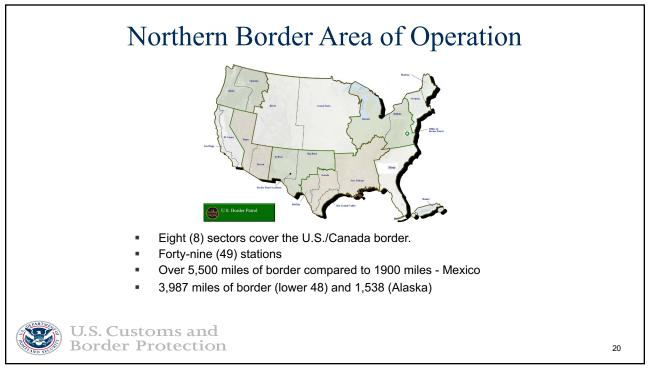


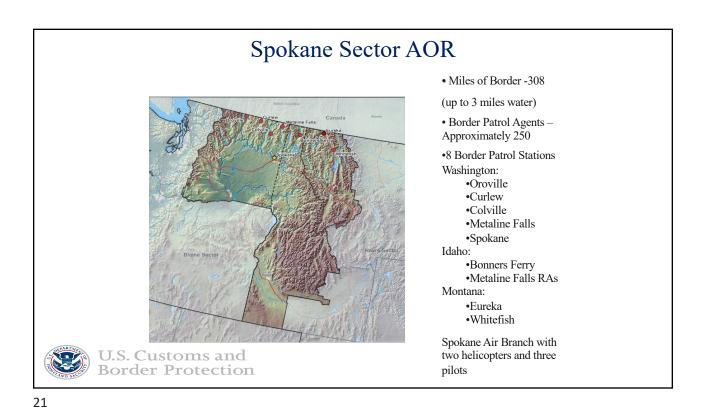

















	Sector Statistics		er Patrol Arrests	
Year	Arrests	Year	Arrests	
FY 22	15	• FY 22	2,214,652	
FY 21	48	• FY 21	1,662,167	
FY 20	229	• FY 20	405,036	
FY 19	428	• FY 19	859,501	
FY 18	348	FY 18	404,142	
■ FY 17	208	• FY 17	310,531	
• FY 17 U.S. Customs an Border Protectio	d	= FY 17	310,531	

